3Q2Q25 MARKET UPDATE

For the quarter ended 31 March 2025

HEARTLAND

GROUP

INVESTOR PRESENTATION

DISCLAIMER

This presentation has been prepared by Heartland Group Holdings Limited (NZX/ASX: HGH) (the Company or Heartland) for the purpose of briefings in relation to this market update.

This presentation contains summary information only, which should not be relied on in isolation from further detail in the market update.

The information in the presentation has been prepared with due care and attention, but its accuracy, correctness and completeness cannot be guaranteed. No person (including the Company and its directors, shareholders and employees) will be liable to any other person for any loss arising in connection with the presentation.

The presentation outlines the Company's forward-looking plans and projections. Those plans and projections reflect current expectations, but are inherently subject to risk and uncertainty, and may change at any time. There is no assurance that those plans will be implemented or that projections will be realised. You are strongly cautioned not to place undue reliance on any forward-looking statements, particularly in light of the current economic climate.

No person is under any obligation to update this presentation at any time after its release or to provide further information about the Company.

The information in this presentation is of a general nature and does not constitute financial product advice, investment advice or any recommendation. Nothing in this presentation constitutes legal, financial, tax or other advice.

Non-GAAP measures

Certain financial measures in this investor presentation are presented on a reported and underlying basis. Reported results are prepared in accordance with NZ GAAP and include the

impacts of one-offs, both positive and negative, which can make it difficult to compare performance between periods.

This presentation contains references to non-GAAP measures including underlying profit or loss, underlying OPEX, underlying impairment expense, underlying NIM, underlying CTI ratios, underlying impairment expense ratios and underlying ROE.

Because Heartland complies with accounting standards, investors know that comparisons can be made with confidence between reported profits and those of other companies, and there is integrity in Heartland's reporting approach. These non-GAAP figures are provided as a supplementary measure for readers to assess Heartland's performance alongside NZ GAAP reported measures, where one-offs, both positive and negative, can make it difficult to compare profits between years. However, these non-GAAP measures do not have standardised meanings prescribed by GAAP and should not be viewed in isolation nor considered a substitute for measures reported in accordance with NZ GAAP. All amounts are in New Zealand dollars unless otherwise indicated. Financial data in this presentation is as at 31 March 2025 unless otherwise indicated. It has not been audited or reviewed by any independent registered public accounting firm.

3Q2025 underlying results (which are non-GAAP financial information) exclude the impact of one-off regulatory assurance costs arising in relation to the acquisition of Heartland Bank Australia (previously Challenger Bank Limited), one-off staff exit costs, the de-designation of derivatives, the fair value changes on equity investments held, and other impacts of non-recurring income. This is intended to allow for easier comparability between periods and is used internally by management for this purpose.

The investor presentation of Heartland's 1H2025 financial results released on 27 February 2025 includes at page 7 details of the 1H2025 one-offs and at page 45 general information about Heartland's use of non-GAAP financial measures.

3Q2025 SUMMARY

Heartland is on track to achieve an underlying NPAT for FY2025 of at least \$45m.

- NIM expanded 28 bps versus 1H2025 with improvement seen in both banks.
- OPEX in Q3 remained stable both banks are on track to meet OPEX expectations for 2H2025. Cost management programmes are in place to improve operational efficiency moving forward.
- Asset quality improvements are starting to show in Heartland Bank's Motor Finance portfolio following the introduction of more prescriptive collections and recoveries policies for the NZ bank. As a result, early recovery efforts for the Motor Finance loans written off in February 2025 have exceeded expectations.
- Heartland is focused on sustainable, profitable growth, and has seen compelling Receivables growth in Reverse Mortgages and Livestock Finance in New Zealand and Australia.
- Good progress has been made against Q3 NSA realisation targets. Exit strategies have been refined, set and are now being accelerated.

Consolidated group key financial metrics							
		Reported			Underlying		
	1H2025	3Q2025	YTD	1H2025	3Q2025	YTD	FY2025
OPEX	\$98.1m	\$46.9m	\$144.9m	\$90.4m	\$46.3m	\$136.6m	
Impairment expense	\$50.5m	\$11.1m	\$62.8m	\$50.5m	\$11.1m	\$62.8m	
NPAT	\$3.6m	\$16.6m	\$20.2m	\$10.7m	\$17.1m	\$27.7m	≥\$45m
NIM	3.41%	3.69%	3.52%	3.41%	3.69%	3.52%	
CTI ratio	63.2%	57.6%	61.3%	57.6%	56.8%	57.3%	
Impairment expense ratio ¹	1.40%	0.63%	1.17%	1.40%	0.63%	1.17%	
ROE	0.6%	5.4%	2.2%	1.9%	5.6%	3.0%	
Receivables ²	\$7,121m	\$7,224m	\$7,224m				

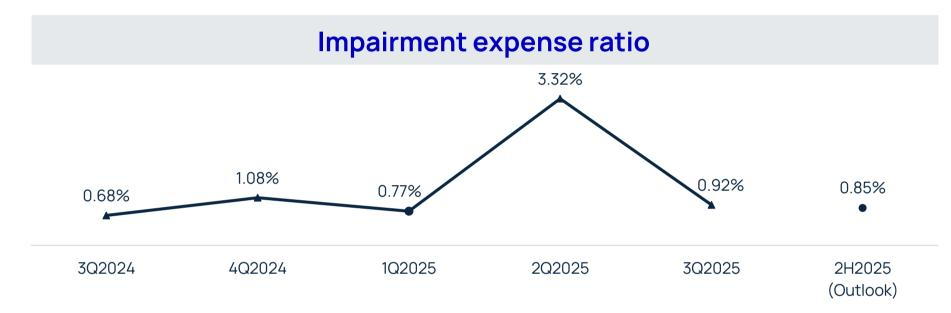
Note: See page 2 for a definition of underlying financial metrics. Refer to page 2 for details on one-offs in the periods covered in this investor presentation.

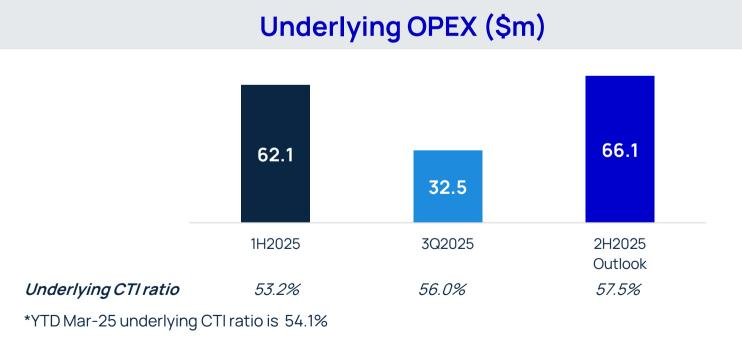
² Receivables also includes Reverse Mortgages.

NZ BANKING

		Reported			Underlying	
NPAT	1H2025	3Q2025	YTD	1H2025	3Q2025	YTD
	\$0.9m	\$10.2m	\$11.1m	\$3.1m	\$10.6m	\$13.8m









Note: See page 2 for a definition of underlying financial metrics.

¹Annualised growth.

² Includes NSA:

³ Other lending is non-core lending which includes Personal Lending (including Harmoney NZ and Personal Loans portfolios), Business

NZ BANKING: ASSET QUALITY



December 2024 March 2025 **NPL** ratio NPL\$ value NPL\$ value NPL ratio Reverse Mortgages² 0.02% \$0.2m 0.04% \$0.5m ❷ Rural^{1,3} 4.5% \$23.7m \$29.8m 3.4% 2.9% 2.7% \$42.8m \$46.3m **Motor Finance** 6.8% \$47.0m 7.5% \$49.2m **Asset Finance** 0.0% \$0.0m 0.0% \$0.0m Wholesale Lending **Business** 13.0% \$31.4m 14.6% \$33.4m Relationship³ 4.5% \$0.7m 1.9% \$0.3m Personal Lending \$7.6m \$8.1m Open for Business⁴ 11.5% 13.0% 0.2% \$0.6m 0.3% \$0.6m Home Loans^{3,5}

Heartland Bank portfolio composition Reverse & Residential Mortgages, 29.7% Rural, 13.9% Motor and Personal Loans 32.6% NPLs, 3.3% Business 20.5% Non-Core 12.4% Motor NSA, 27.7% Finance, 26.9% Reverse Asset Mortgages, Finance, 0.3% 27.1% Rural. 5.5%

¹Rural lending includes Heartland Bank's Livestock Finance, Rural Direct and Rural Relationship portfolios.

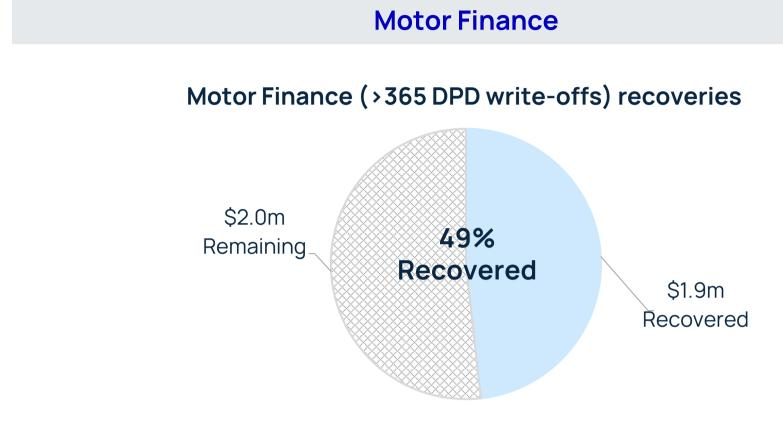
² Reverse Mortgage NPLs arise due to late settlement (≥90 days) after the departure of the borrower from the property. As at 31 March 2025, this was relevant to four loans, which had a weighted average LVR of 36%

³ Includes NSAs.

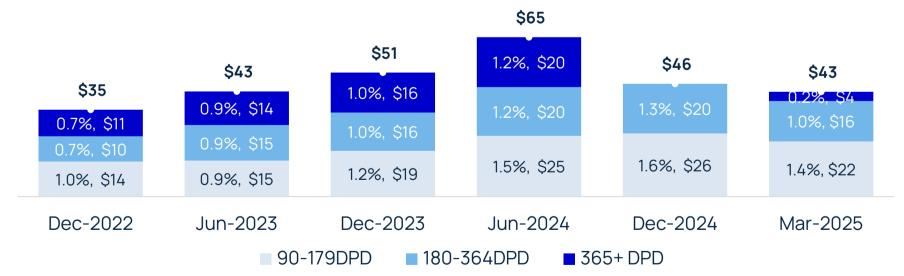
⁴ As part of Heartland Bank's simplification and strategic move away from unsecured lending, O4B is no longer accepting new applications and is running down.

⁵ Home Loans includes Online Home Loans and older residential Home Loans portfolios.

NZ BANKING: ASSET QUALITY



Motor Finance 90+DPD composition (\$m and %)



With more prescriptive collections and recoveries practices now in place in NZ, early recovery efforts have exceeded expectations and Heartland Bank's Motor Finance arrears profile is improving.

- As at 31 March 2025, Heartland Bank had recovered \$1.9m (49%) of the \$3.9m expected recoveries.
- More resources are now focused on addressing earlier stage arrears. This is reducing the number of loans moving into arrears and through the arrears cycle.
- As expected, due to the time required for vehicles to be repossessed and debt written off and transferred to a debt collection agency, NPLs totalling \$3.5m have rolled through to >365 DPD.
- Through repossession activity and business-as-usual write-offs, these arrears are expected to be cleared before 30 June 2025.



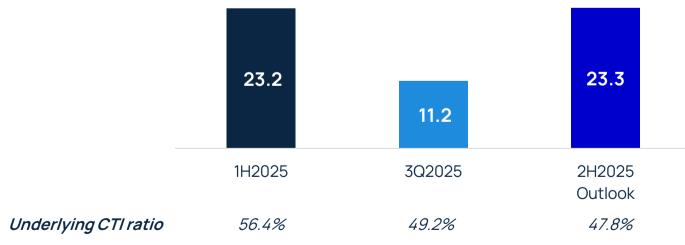
- Consistent with Heartland Bank's expectations for Q3, the amount of O4B loans > 90 DPD has remained relatively flat, up \$0.3m from 31 December 2024.
- Recovery activity continues as Heartland Bank works towards its commitment to having no O4B arrears > 365 DPD by 30 June 2026.

AU BANKING

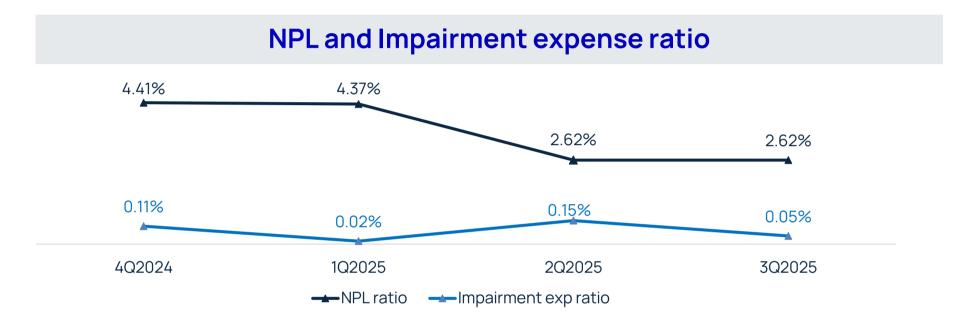
		Reported			Underlying	
NPAT	1H2025	3Q2025	YTD	1H2025	3Q2025	YTD
	AU\$11.3m	AU\$7.9m	AU\$19.2m	AU\$12.0m	AU\$7.9m	AU\$19.9m







^{*}YTD Mar-25 underlying CTI ratio is 53.8%



Lending	1H2025 growth ¹	Receivables at 31 Mar 2025 ²		3Q2025 growth ²	Outlook ex 2H2025 growth ²	pectations FY2025 growth
Reverse Mortgages	15.0%	AU\$1,884.1m	↑ AU\$87.1m	19.7%	19.9%	18.2%
Livestock Finance	-1.0%	AU\$285.0m	↑ AU\$36.3m	59.3%4	18.4%	16.6%

³ Rebase NIM is NIM adjusted for the impact of the ADI acquisition.

⁴ Livestock Finance growth in 3Q2025 includes a number of large customer transactions.

Note: All figures on this page are in AUD (including prior periods). See page 2 for a definition of underlying financial metrics.

¹ NIM is calculated as net interest income/average gross interest earning assets.

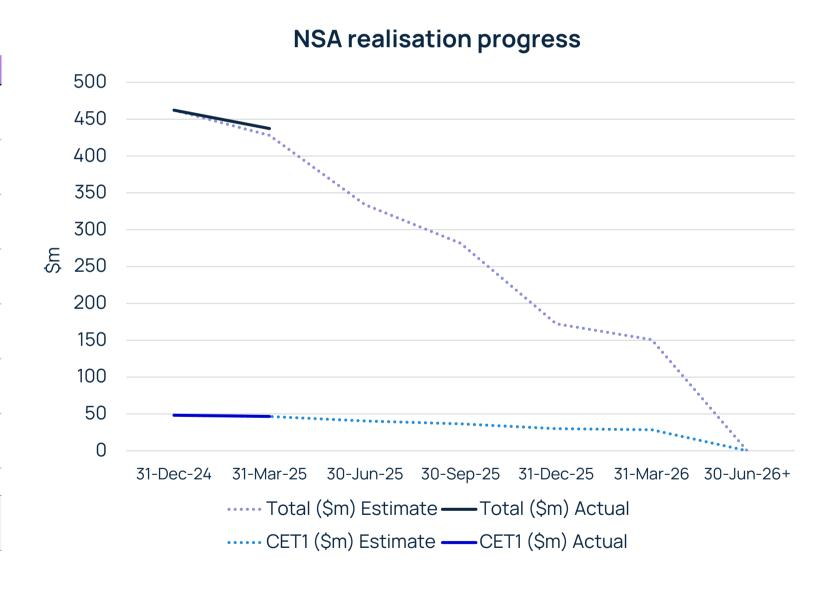
² Annualised growth.

NON-STRATEGIC ASSET (NSA) REALISATION PROGRESS

Good progress has been made against Q3 NSA realisation targets. Exit strategies have been refined, set and are now being accelerated.

- The shortfall in actual to target realisation for Online Home Loans was a result of adopting retention strategies while several portfolio sale opportunities were finalised.
- Online Home Loans is now in run down after Heartland Bank closed applications to new customers on 18 March 2025. Heartland Bank's 1-year fixed rate¹ and floating interest rate remain available to existing Online Home Loans customers as they transition to alternative home loan providers when their current fixed rate terms come to an end.

		Outstanding balance		3Q2025 realisation	
Asset	NZ(\$m)	31 Dec 2024	31 Mar 2025	Actual	Target
Dural Dalationship	Total (\$m)	122.6	118.4	4.2	-
Rural Relationship	CET1 (\$m)	15.6	15.0	0.5	_
Pusings Polationship	Total (\$m)	59.6	56.9	2.7	4.1
Business Relationship	CET1 (\$m)	4.6	4.4	0.2	0.3
Online Home Loans	Total (\$m)	246.5	228.5	18.0	30.2
Online Home Loans	CET1 (\$m)	12.2	11.3	0.9	1.5
Dropoution	Total (\$m)	16.2	16.2	-	-
Properties	CET1 (\$m)	2.4	2.4	-	-
Investment Dreporties	Total (\$m)	4.4	4.4	-	-
Investment Properties	CET1 (\$m)	0.5	0.5	-	_
Equity Investments (NZ)	Total (\$m)	5.3	5.3	-	-
Equity Investments (NZ)	CET1 (\$m)	5.3	5.3	-	-
	Total (\$m)	7.6	7.6	-	-
Equity Investments (AU)	CET1 (\$m)	7.6	7.6	-	_
Total NSAs	Total (\$m)	462.2	437.3	24.8	34.3
IUlaiNSAS	CET1 (\$m)	48.2	46.6	1.6	1.8



THANK YOU

Investor & media relations

Nicola Foley Head of Corporate Communications & Investor Relations +64 27 345 6809 nicola.foley@heartland.co.nz

Investor information

For more information heartlandgroup.info/investor-information



GLOSSARY

ADI	Authorised deposit-taking institution	O4B	Open for Business			
bps	Basis points	OPEX	Operating expenses			
CET1	Common Equity Tier 1	Receivables	Gross Finance Receivables (includes Reverse Mortgages)			
CTI ratio	Cost-to-income ratio	ROE	Return on Equity			
DPD	Days past due	YTD	Year to date			
Harmoney	Harmoney Corp Limited	FY2025	Financial year ending 30 June 2025 (1 July 2024 to 30 June 2025)			
Heartland, Heartland Group, HGH	Heartland Group Holdings Limited or the Company	2H2025	Second half of FY2025 (1 January to 30 June 2025)			
Heartland Bank, HBL, NZ Bank, NZ Banking	Heartland Bank Limited	3Q2025, Q3	Third quarter of FY2025 (1 January to 31 March 2025)			
Heartland Bank Australia, HBAL, AU Bank, AU banking	Heartland Bank Australia Limited	1H2025	First half of FY2025 (1 July to 31 December 2024)			
LVR	Loan-to-value ratio	2Q2025	Second quarter of FY2025 (1 October to 31 December 2024)			
NIM	Net interest margin	1Q2025	First quarter of FY2025 (1 July to 30 September 2024)			
NPAT	Net profit after tax	4Q2024	Fourth quarter of the financial year ending 30 June 2024 (1 April to 30 June 2024)			
NPL	Non-performing loan	3Q2024	Third quarter of the financial year ending 30 June 2024 (1 January to 31 March 2024)			
NSAs	Non-strategic assets					